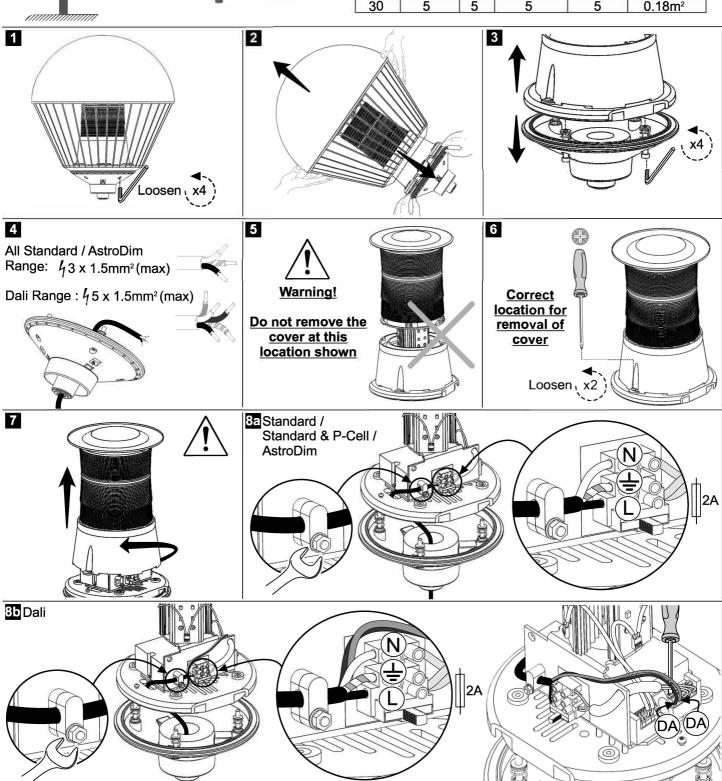
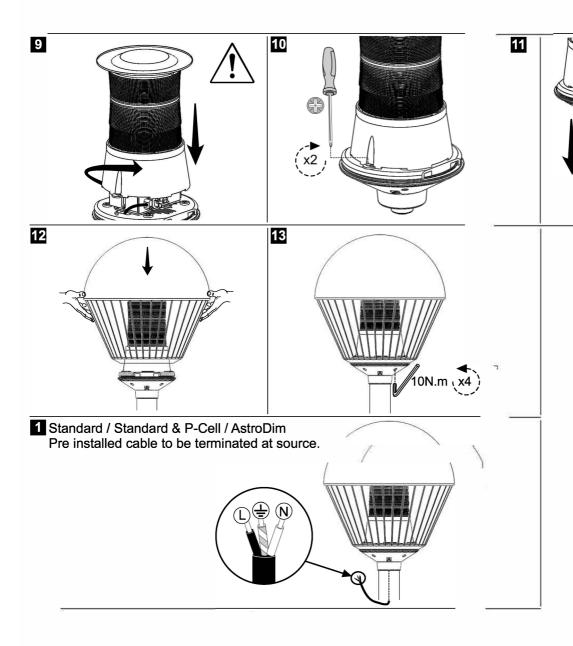




The luminaire should be positioned so that prolonged staring into the luminaire at a distance closer than 0.58m is not expected

Power (W)	Standard		Standard & P-Cell		Windage - Surface (m²)
60	5	5	5	5	0.18m ²
45	5	5	5	5	0.18m ²
30	5	5	5	5	0.18m ²







- Ensure no cables / wires are trapped during luminaire assembly.
- Care must be taken when removing / fitting lumminaire refractor to prevent LED damage.

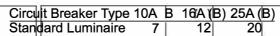
Operation & Maintenance

Failed light source should be replaced promptly or the circuit switched off to avoid possible damage to control gear.

Important - Safety

Before carrying out any servicing on these luminaires, ensure that the mains supply is fully isolated.

Disconnect the luminaire before insulation testing of the installation.





i ta -20°C ... 40°C



The light source contained in this luminaire shall only be replaced by the manufacturer or his service agent or a similar qualified person.

6N.m _ζ x3

Example: IP junction box / terminal block. If in doubt seek advice from qualified electrician.

Preparation of the ends of conductors: Wire ends striped to the length 7mm - 8mm. Add ferrules (for 1.5mm² mini wires) to the wires if they are stranded.

12 Terminal block specified:

o Terminal block specified:

The type of terminals: Screw.

o Number of terminals: 3

Rated voltage: 450V

o Rated connecting capacity: 16A to EN60598 and 24A to

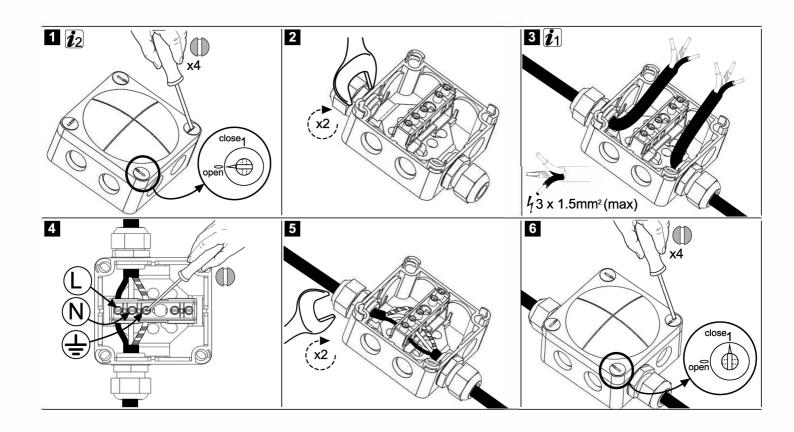
EN60998



Example:

Box: WISKA COMBI 308/5/S

Cable Gland x2: WISKA ESKVM20



Example: Terminal block fused cut out. If in doubt seek advice from qualified electrician.

Preparation of the ends of conductors: Wire ends striped to the length 7mm - 8mm. Add ferrules (for 1.5mm²) to the wires if they are stranded.

[13] Terminal block specified:

- Designed and tested in accordance with BS 7654:1997 and IEC/EN 60947-Part 1
- Detachable terminal block in extension trough facilitates termination of heavy duty cables
- o Electroplated brass terminal blocks accept conductors up to 25mm²

o Number of terminals: 3

The type of terminals: Screw

Rated voltage: 230V

Rated connecting capacity: 25A



Example:

Lucy zodion - Titan2

Single and double pole cut outs.

