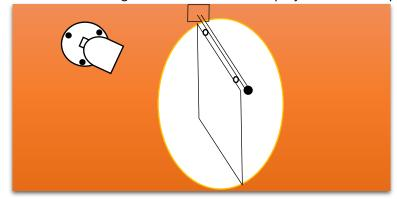
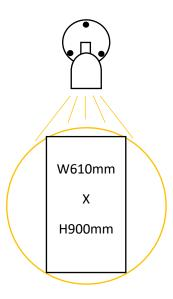
• 200mm

A 200mm bullet is designed to be wall fixed and project out on to a pictorial (swing) sign.



• 300mm

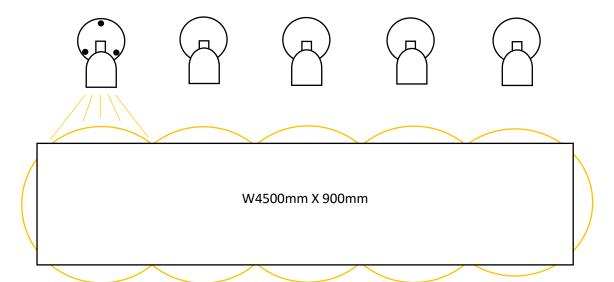
A 300mm bullet is designed to be fitted above a small (Amenity) sign with a 900mm diameter projection



• 450mm

A 450mm bullet is designed to be fitted above a sign giving a 1200mm projection

For a larger signs multiple light can be fitted every 1000mm on a fascia up to 900mm deep



• 950mm

A 950mm bullet is designed to be fitted above a sign giving a 1500mm projection

For a larger signs multiple light can be fitted every 1100mm on a fascia up to 1200mm deep

